

Wind Power Generation System

Product Catalog



About Hopewind

Renewable Energy Generation

We provide 750kW to 30MW wind Power converters,3kW to 3.125MW PV inverters and 1.0MW to 6.25MW PV inverter-transformer integrated solutions.



Energy Storage Systems



We provide 500kW to 20MW IGBT hydrogen production power supply and Intelligent Hydrogen Management System, applicable to various scenarios such as on-grid AC and off-grid DC.

We provide 100kW to 3.45MW power conversion system, 5 to 12kW PV hybrid inverter, 1MW to 6.9MW turnkey PCS station as well as EMS and other equipment, which widely used in generation side, grid side, user side and microgrid side.





Power Quality

We provide STATCOM products ranging from 30kvar to 140Mvar which have been widely used in the following fields: regional grids, wind power, photovoltaics, petrochemicals, coal, steel, oil and rail transit as well as in other sectors.





We provide a complete set of 0.75kW to 22.4MW low-voltage and 4MVA to 102MVA (single inverter) medium-voltage variable frequency drive solutions, widely used in metallurgy, petroleum and petrochemical, mining machinery, port cranes, distributed energy power generation, large-scale test platforms, marine equipment, textiles, chemicals, cement, municipal and other various industrial applications.



Shenzhen Hopewind Electric Co., Ltd. (Stock Code: 603063) focuses on the R&D, manufacturing, sales and services of renewable energy & electric drive products, including products for wind power generation, photovoltaic generation, energy storage, hydrogen production power supply, power quality and Variable-frequency Drive. Furthermore, Hopewind owns integrated independent R&D and testing platforms of high-power power electrical equipment and monitoring systems. Through innovation in technology and service, Hopewind continuously creates value for customers, and has become one of China's most competitive enterprises in the renewable energy field.



5 R&D and manufacturing bases

Shenzhen, Suzhou, Xi'an, Heyuan, Wuhan

30+ global service bases

Deployed worldwide to provide comprehensive services for global customers













Overview of Wind Power Converters

Product Overview

Wind energy is a clean and renewable energy source with significant environmental and economic benefits.


Wind power generation uses power converters to achieve variable-speed constant-frequency (VSCF) control of wind turbines.

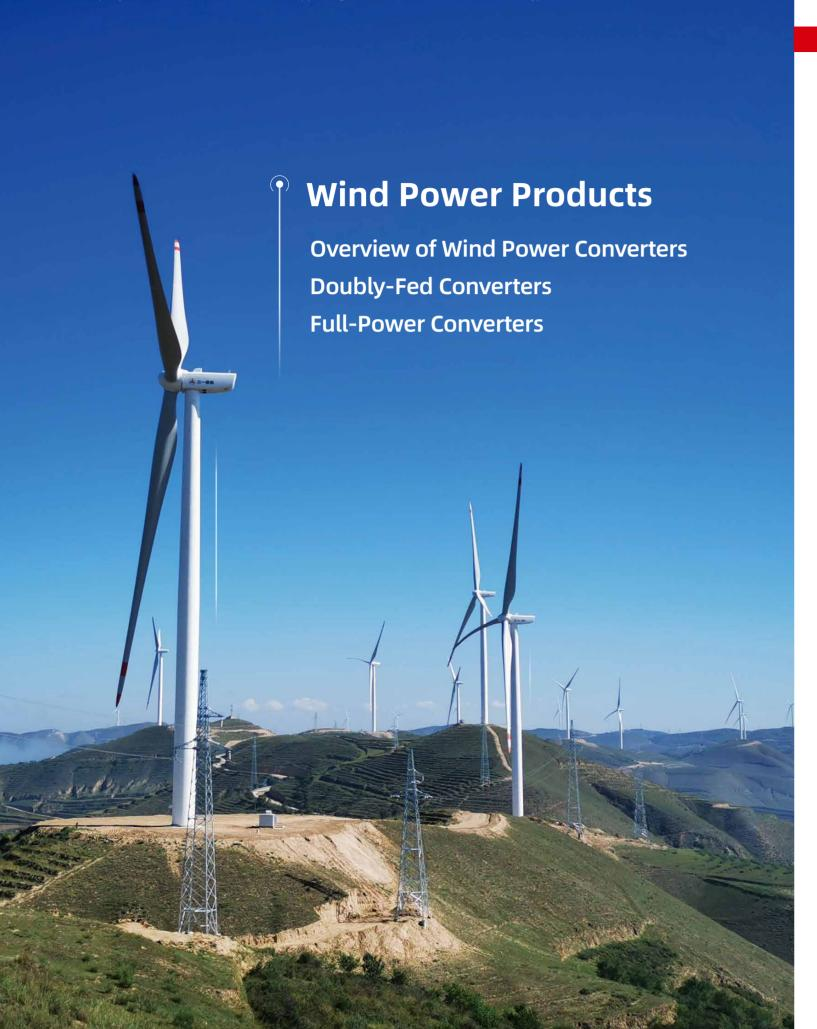
These converters transform the variable frequency and amplitude of the turbine's electrical energy into a constant voltage and

constant frequency (CVCF) through AC-DC-AC conversion.

Our wind power converters are categorized into doubly-fed converters and full-power converters. Doubly-fed converters are used with Doubly-fed Induction Generators (DFIG), while full-power converters are compatible with Permanent Magnet Synchronous Generators (PMSG), Electrically Excited Induction Generators (EEIG), and Squirrel Cage Induction Generators (SCIG).

Name	Voltage	Power	Cooling Mode	Applicable Model	Application Environment
Doubly-fed Converters	690V	1.5MW~6.XMW	Air Cooling		
		2.0MW~6.XMW	Liquid Cooling	Doubly-fed Induction Generator	
	950V / 1140V	3.0MW~12.0MW	Air Cooling	boubly-led illudiction deflerator	
		5.0MW~20.0MW	Liquid Cooling		
Full-power Converters	690V	1.0MW~12.0MW		Direct-drive Permanent Magnet Generator	
	900V / 950V / 1140V	3.XMW~30.0MW	Liquid Cooling	Medium / High-speed Permanent Magnet Generator Electric Excitation Generator Squirrel-cage Induction Generator	
	3300V	5.0MW~25.0MW	Elquia Cooling		





690V Doubly-Fed Converter

The Hopewind HWDF069 Series Doubly-Fed Converters are primarily used with doubly-fed generators in wind power generation systems to achieve optimal power generation efficiency and power quality. As the generator speed varies with wind speed, the converter adjusts the rotor's magnetic field by controlling its excitation. This ensures that the frequency, phase, and amplitude of the generator's output voltage match the grid, enabling variable-speed constant-frequency power generation.

Additionally, the converter can regulate the generator's frequency, active power, and reactive power by modifying the frequency, amplitude, and phase of the rotor's excitation current.



Hopewind utilizes multiple patented technologies to provide doubly-fed wind power converters in a range of specifications, featuring a rated voltage of 690V and a rated frequency of 50Hz/60Hz. Hopewind owns complete independent intellectual property rights over these products.

Power Range
1.5MW, 2.0MW, 2.5MW
3.2MW, 3.6MW, 4.2MW
5.6MW, 6.25MW

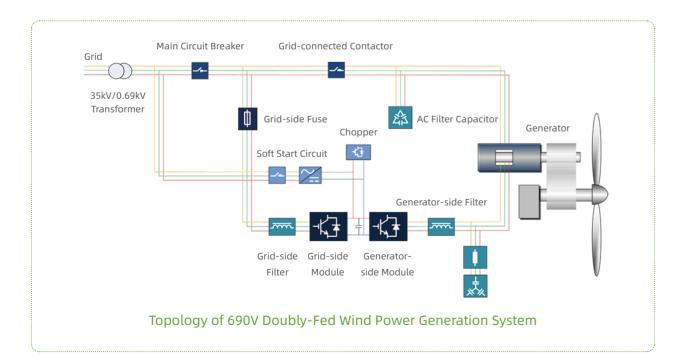
Cooling Mode

Air Cooling

Liquid Cooling

Application Environment

Standard Type
Plateau Type
Low Temperature Type
Coastal Type





690V Air-Cooled Doubly-Fed Converter



• High Power Density

The power density is raised by 30%, improving turbine design flexibility.

Good Compatibility •

Catering to market needs, the product supports the derivative integration with the master control unit and with the turbine auxiliary transformer.

Standardization of Parts

Key components of the whole series of converters, such as grid-connected contactors and fans, are standardized to reduce parts categories.

Optimized Heat Dissipation Design •

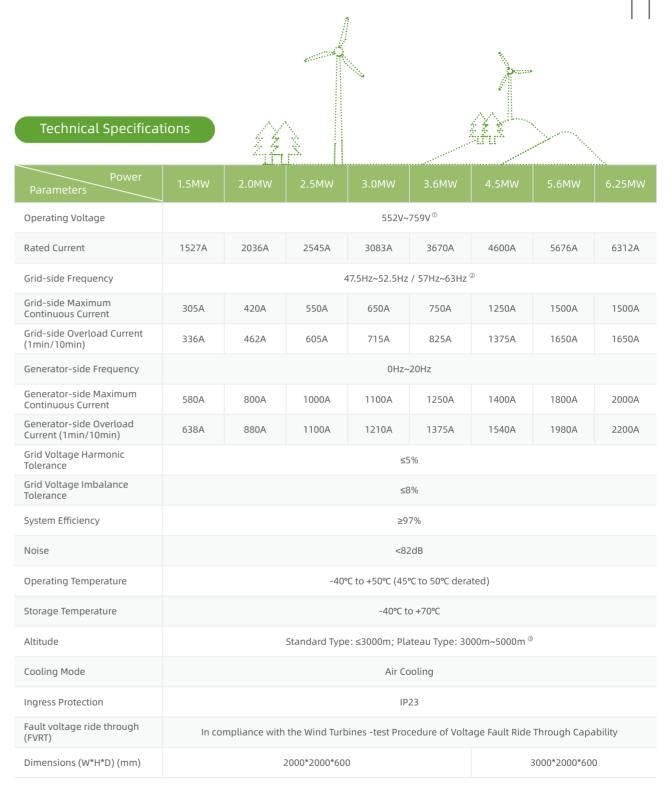
The optimized heat dissipation layout inside the cabinet, together with external fans, enhances the converter's environmental adaptability.

• Higher Efficiency

The filter design is optimized to reduce the grid-side excitation current and the rotor's excitation current, thereby lowering converter losses.

Remote Monitoring and Intelligent Diagnosis •

The remote network system of the converter can intelligently diagnose wind turbine faults.



① The product is capable of running at 1.3 times the high voltage.



② For other frequencies, consult Hopewind.

③ For solutions applicable to an altitude higher than 4000m, consult Hopewind.

^{*} ①②③ are applicable to the whole doubly-fed converter series.

690V Liquid-Cooled Doubly-Fed Converter



• High Power Density

The maximum unit power is up to 6.XMW and the power density is raised by 100%.

High Reliability Design •

The product's high IP rating makes it particularly suitable for highly saline and misty, polluted, and humid environments.

• Flexible Layout

The block-style design supports flexible arrangement and facilitates the expansion into one converter unit integrated with master control unit/liquid cooler.

Lightweight Parts •

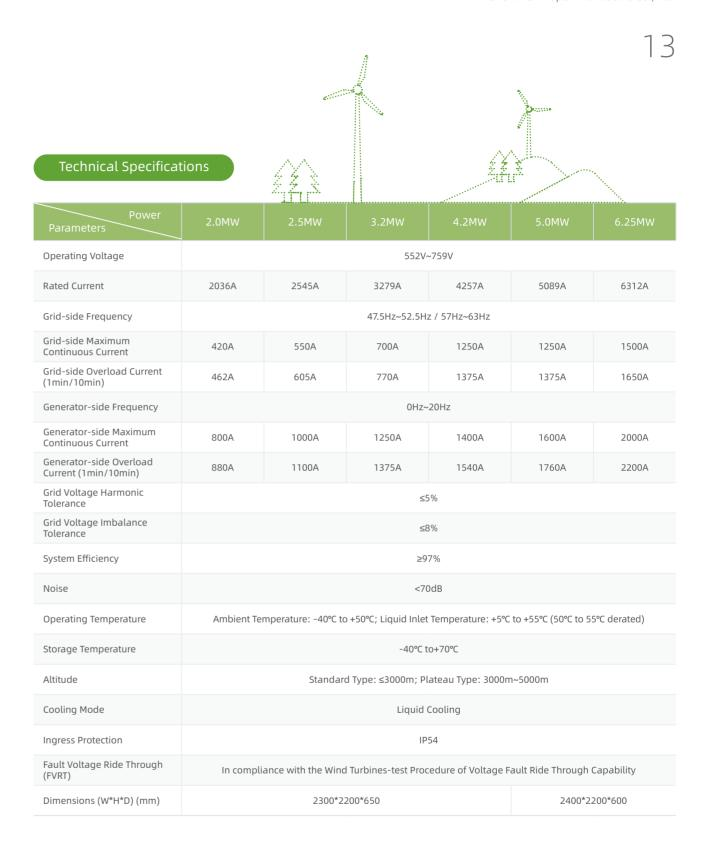
A single power module weighs 11kg, and the maximum weight of wearing parts does not exceed 20kg, making it convenient for one-person maintenance.

• Customized Inlet and Outlet

The cable entry of the grid, stator, and rotor can be customized to meet diverse requirements of the tower base and nacelle.

Remote Monitoring and Intelligent Diagnosis •

The remote network system of the converter can intelligently diagnose wind turbine faults.





950V/1140V Doubly-Fed Converter

The Hopewind Low-Voltage Three-Level Doubly-Fed Converter is designed to work with 950V/1140V doubly-fed generators in wind power generation systems. Utilizing a type-i three-level topology, it operates at a system voltage level of 950V/1140V, with IGBTs as the core power electronic devices. As the generator speed varies with wind speed, the converter controls the rotor's excitation to adjust its magnetic field. This ensures that the frequency, phase, and amplitude of the generator's output voltage align with the grid, achieving variable-speed constant-frequency power generation. Additionally, the converter can fine-tune the generator's frequency, active power, and reactive power by adjusting the frequency, amplitude, and phase of the rotor's excitation current.



Hopewind utilizes multiple patented technologies to provide doubly-fed wind power converters in a range of specifications, featuring a rated voltage of 950V/1140V and a rated frequency of 50Hz/60Hz. Hopewind owns complete independent intellectual property rights over these products.





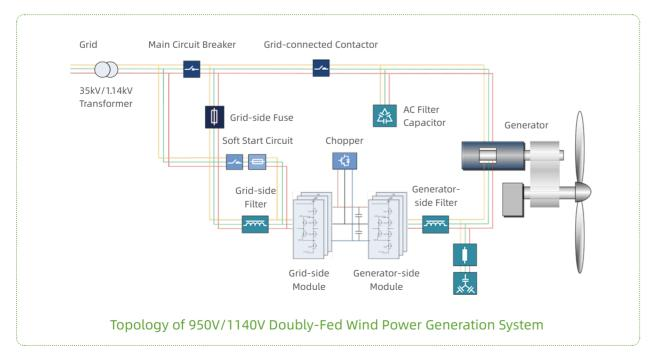
Liquid Cooling



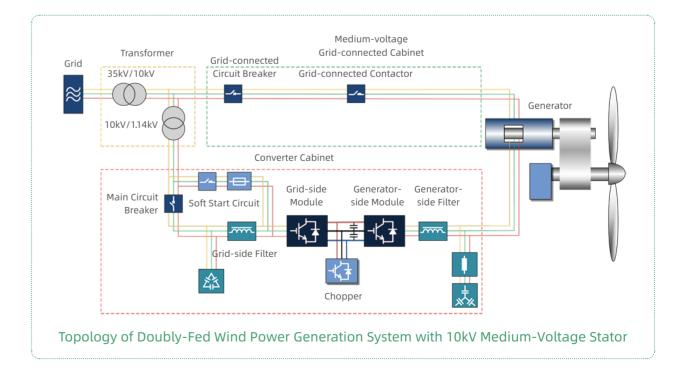
Standard Type
Plateau Type
Low Temperature Type
Coastal Type
Offshore Type

■ Stator Voltage

The stator voltage range can be raised, for example, the medium voltage solution is available for the stator.



Hopewino - The state of the sta



950V/1140V Air-Cooled Doubly-Fed Converter



Mature Design

Hopewind has over 10 years of experience in the development and application of three-level systems, along with a mature supply chain. The product shares many similarities with the 690V system.

Platform-Based Design •

The product is built on the 690V system platform, featuring a uniform structural layout and cabling design. This ensures a seamless transition in turbine upgrading design.

Excellent Power Quality

The converter uses a three-level topology solution, with more output levels and lower harmonic content.

Lower Conversion losses •

Reduced current due to voltage decreases lowers the heat generated by the converter, thereby reducing the cooling demands on the tower.

Better Cost-Effectiveness

With generator power design bottlenecks addressed and internal cable usage reduced within the turbine, the overall cost of the turbine system is lowered.

Remote Monitoring and Intelligent Diagnosis •

The remote network system of the converter can intelligently diagnose wind turbine faults.



① For dimensions of the doubly-fed converter with the medium-voltage stator, consult Hopewind.

950V/1140 Doubly-fed

950V/1140V Liquid-Cooled Doubly-Fed Converter



• High Reliability Design

The product's high IP rating makes it particularly suitable for highly saline and misty, polluted, and humid environments.

Flexible Layout •

The block-style design allows for flexible arrangement and easy expansion into a single converter unit integrated with a master control unit and liquid cooler.

• Easy to Maintain

Compact, modular, and lightweight core components reduce the workload for maintenance technicians.

Customized Cable Entry •

The cable connection points for the grid, stator, and rotor can be customized to meet the diverse requirements of the tower base and nacelle.

• Remote Monitoring and Intelligent Diagnosis

The remote network system of the converter can intelligently diagnose wind turbine faults.



① For dimensions of the doubly-fed converter with the medium-voltage stator, consult Hopewind.



The Hopewind HWFP069 Series Full-Power Converters are designed for use with permanent magnet synchronous generators (PMSG), electrically excited synchronous generators (EESG), or squirrel-cage induction generators (SCIG) in wind power generation systems. Each converter comprises a generator-side converter and a grid-side converter, connected by a DC bus. The generator-side converter connects to the generator's stator, enabling variable-speed constant-frequency control for optimal power generation efficiency. It transfers power to the grid-side converter via the DC bus. The grid-side converter connects to the grid, providing high-quality power and balancing the voltages on both sides of the DC bus. The full-power converter ensures a seamless grid connection with zero impact and features superior fault voltage ride-through capability, facilitating a grid-friendly match with the generator. Additionally, the grid-side converter excels in active power, reactive power, and voltage regulation capabilities.



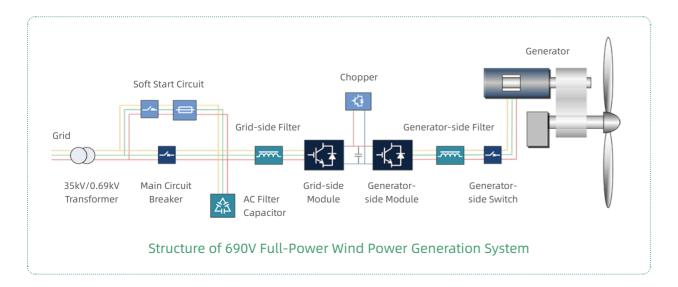
Hopewind utilizes multiple patented technologies to provide full-power wind power converters in a range of specifications, featuring a rated voltage of 690V and a rated frequency of 50Hz/60Hz. Hopewind owns complete independent intellectual property rights over these products.

Power Range

Cooling Mode

Application Environment

Standard Type
Plateau Type
Low Temperature Type
Coastal Type
Sea-based Type





690V Full-Power Converter



High Power Density

The adoption of a new-generation power layout pattern increases power density by 100%.

System Fault Redundancy •

Faulty modular converters can be removed while remaining online, minimizing power generation losses due to converter faults.

System Design Redundancy

When multiple high-power modular converters are paralleled, one modular converter serves as a backup and is ready to replace a faulty converter at any time.

Control System Redundancy

The innovative control system architecture, configured with dual control systems, achieves online redundancy backup for the control system.

Low-Power Switch-In

Different numbers of modular converters are used for different power ranges of the turbine to improve converter efficiency at low power.

Special Design for Offshore Applications •

Extensive experience in offshore applications, featuring robust protection against corrosion, moisture, condensation, and mildew.

system, enhancing the owner's power generation revenue.

Remote Monitoring and Intelligent Diagnosis

The remote network system of the converter can intelligently diagnose wind turbine faults.

• Energy-Saving Standby Mode

The energy-saving standby mode reduces losses during standby periods for both the converter and liquid cooling



② For other frequencies, consult Hopewind.

③ For solutions applicable to a frequency higher than 100Hz, consult Hopewind.

④ For solutions applicable to an altitude higher than 4000m, consult Hopewind.

						3		
Technical Specifica	tions						>-	.
Power Parameters	1.0MW	1.5MW	1.6MW	2.0MW~ 3.2MW	3.3MW~ 4.5MW	4.6MW~ 6.XMW	6.0MW~ 8.XMW	12.0MW
Operating Voltage		552V~759V ^①						
Grid-side Frequency	47.5Hz~	52.5Hz / 57Hz	~63Hz ^②					
Grid-side Maximum Continuous Current	1000A	1500A	1600A					
Grid-side Overload Current (1min/10min)	1100A	1650A	1760A					
Generator-side Frequency		1Hz~100Hz ³						
Generator-side Maximum Continuous Current	1000A	1500A	1600A					
Generator-side Overload Current (1min/10min)	1100A	1650A	1760A					
Grid Voltage Harmonic Tolerance		≤5%						
Grid Voltage Imbalance Tolerance		≤8%			3 Connected			
System Efficiency		≥97%		in Parallel	in Parallel	in Parallel	in Parallel	in Parallel
Noise		<70dB						
Operating Temperature	Liquid Inlet	Ambient Temperature: -30°C to +50°C; Liquid Inlet Temperature: +5°C to +55°C (50°C to 55°C derated)						
Storage Temperature		-40°C to +70°C						
Altitude	Standard Type: ≤3000m, Plateau Type: 3000m~5000m [®]							
Cooling Mode	Liquid Cooling							
Ingress Protection	IP54							
Fault Voltage Ride Through (FVRT)	In compliance with the Wind Turbines -test Procedure of Voltage Fault Ride Through Capability							
Dimensions (W*H*D) (mm)	1200*2200*600							



^{* 1)234} are applicable to the whole converter series.

The Hopewind Low-Voltage Three-Level Full-Power Converter is designed for

use with 900V, 950V, or 1140V permanent magnet synchronous generators (PMSG) or squirrel-cage induction generators (SCIG) in wind power generation systems. It utilizes a type-I three-level topology and operates at a system voltage level of 900V, 950V, or 1140V, with IGBTs as the core power conversion modules. This converter system comprises a generator-side converter and a grid-side converter, connected via a DC bus. The generator-side converter connects to the generator's stator, enabling variable-speed constant-frequency control to ensure optimal power generation efficiency. It transfers power to the grid-side converter through the DC bus. The grid-side converter connects to the grid, delivering high-quality power while balancing the voltages on both sides of the DC bus. The full-power converter facilitates a seamless grid connection with zero impact and features superior fault voltage ride-through capability, ensuring a grid-friendly integration with the generator. Additionally, the grid-side converter offers excellent capabilities in active power, reactive power, and voltage regulation.



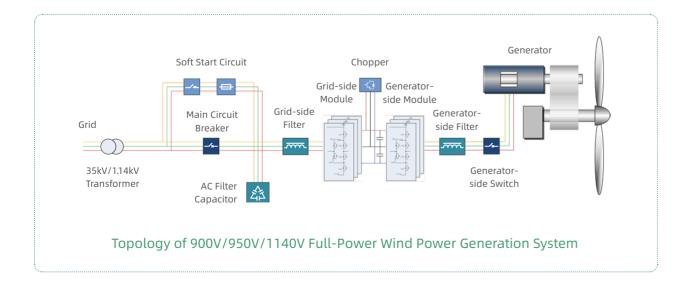
Hopewind utilizes multiple patented technologies to provide full-power wind power converters in a range of specifications, featuring a rated voltage of 900V/950V/1140V and a rated frequency of 50Hz/60Hz. Hopewind owns complete independent intellectual property rights over these products.

Power Range

Cooling Mode
Liquid Cooling

■ Application Environment

Standard Type, Plateau Type Low Temperature Type Coastal Type Offshore Type





900V/950V/1140V Full-Power Converter



• Mature Design

Hopewind has over 10 years of experience in the development and application of three-level systems, along with a mature supply chain. The product shares many similarities with the 690V system.

Excellent Power Quality •

The converter uses a three-level topology solution, with more output levels and lower harmonic content.

Higher Efficiency

Efficient O&M

The efficiency is as high as 98% under rated conditions, greatly increasing the turbine's power generation revenue.

Better Cost-Effectiveness •

With generator power design bottlenecks addressed and internal cable usage reduced within the turbine, the overall cost of the turbine system is lowered.

Modular ligh

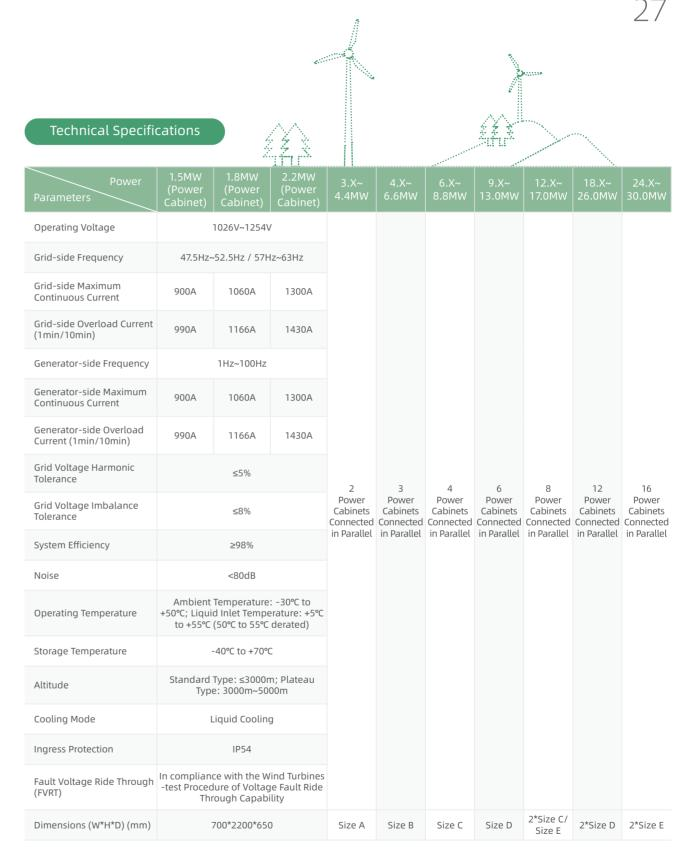
Modular, lightweight, and standardized component design simplifies assembly and maintenance, reducing material and spare parts costs.

Energy-Saving Standby Mode

The energy-saving standby mode reduces losses during standby periods for both the converter and liquid cooling system, enhancing the owner's power generation revenue.

• Remote Monitoring and Intelligent Diagnosis

The remote network system of the converter can intelligently diagnose wind turbine faults.



Hopewind power cabinets, distribution cabinets, and liquid cooling cabinets used in the low-voltage three-level full-power converter are all designed with standardized dimensions, allowing flexible layout combinations between cabinets.

The recommended dimensions for the 3.XMW~20.0MW converters are as follows:


Size A: 1400*2200*1300; Size B: 2100/1700*2200*1300; Size C: 2800/2400*2200*1300; Size D: 3500/3100*2200*1300; Size E: 4200*2200*1300



3300V Full-Power Converter

The Hopewind HW8000 Three-Level Medium-Voltage Wind Power Converter

is designed for use with medium-voltage permanent magnet synchronous generators (PMSG) in wind power generation systems. It employs diode-clamped three-level converter technology, providing a system voltage level of 3.3kV, with IGCTs as the core power conversion modules. The generator-side converter connects to the generator's stator, enabling variable-speed constant-frequency control to ensure optimal power generation efficiency. It transfers power to the grid-side converter via a DC bus. The grid-side converter connects to the grid, delivering high-quality power while balancing the voltages on both sides of the DC bus. The overall operation of the converters facilitates electromagnetic torque control and magnetic field control of the generator, converting wind energy into electrical energy.



Standard Cabinet-Type Medium-Voltage Wind Power Converter

- The IGCT three-level topology design ensures higher efficiency, high power density, and low heat loss.
- IGCTs provide an overload capacity up to 150% and the short-term overload capacity is ten times more than that of IGBTs.
- IGCTs feature high reliability, crimp-on construction, and inherently low failure rate, eliminating the risk of "explosion".
- Modular design, block-style assembly, compact size, and light weight facilitate product disassembly and 0&M.
- Liquid cooling, high power conversion efficiency, redundancy design of the cooling system, and deionized protection ensure reliable product operation for a longer time.
- The optimized notch filter design enhances the suppression of harmonics within a certain frequency domain, further improving the power quality.
- Container-type medium-voltage wind power converters can be equipped based on customer requirements, to provide better protection.
- Remote monitoring and intelligent diagnosis: The remote network system of the converter can intelligently diagnose wind turbine faults.



Container-Type Integrated Medium-Voltage Wind Power Converter

In offshore wind power applications, high humidity, high salt, and demanding maintenance conditions challenge wind turbine generator systems (WTGSs). To address this, a container structure can be adopted for the medium-voltage wind power converter used in offshore wind power generation systems, with the entire converter and its auxiliary equipment housed inside the container.

Performance Characteristics

- A standard container is used to standardize the outer platform design for the tower.
- It is deployed on the outer platform of the tower base to help optimize the tower design and costs.
- The reliable sealing, along with the converter's robust protection, ensures safe operation.
- Remote monitoring and intelligent diagnosis: The remote network system of the converter can intelligently diagnose wind turbine faults.



Technical Specifications

Power Parameters	5.0MW	6.0MW	7.0MW	8.0MW	10.0MW	12.5MW		
Grid-side Operating Voltage	3000V~3600V							
Grid-side Frequency	47.5Hz~52.5Hz / 57Hz~63Hz							
Grid-side Maximum Continuous Current	1112A	1334A	1556A	1750A	2022A	2426A		
Grid-side Overload Current (1min/10min)	1334A	1601A	1867A	2134A	2224A	2669A		
Generator-side Frequency	1Hz~100Hz							
Generator-side Maximum Continuous Current	1112A	1334A	1556A	1750A	2022A	2426A		
Generator-side Overload Current (1min/10min)	1334A	1601A	1867A	2134A	2224A	2669A		
Grid Voltage Harmonic Tolerance	≤5%							
Grid Voltage Imbalance Tolerance	≤8%							
System Efficiency	≥98%							
Noise	≤80dB							
Operating Temperature	Ambient Temperature: -30°C to +50°C; Liquid Inlet Temperature: +5°C to +55°C (50°C to 55°C derated)							
Storage Temperature	-40°C to +70°C							
Altitude		≤1000m						
Cooling Mode	Liquid Cooling							
Ingress Protection	IP54							
Fault Voltage Ride Through (FVRT)	In compliance with the Wind Turbines-test Procedure of Voltage Fault Ride Through Capability							
Dimensions (W*H*D) (mm)			3600*22	00*2300				

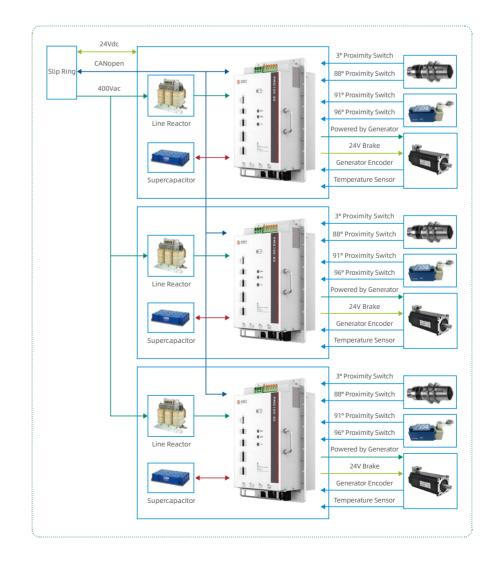


Based on the PMD100, the system utilizes a customized permanent magnet synchronous generator, supercapacitor module, or lithium battery module. The Hopewind PMC pitch control system is characterized by its simple architecture, high safety and reliability, and ease of maintenance.



Integrated High-Voltage Pitch Control System

The Hopewind Integrated High-voltage Pitch Control System features Hopewind's independently developed dedicated pitch driver, which offers motor control, signal collection, grid monitoring, backup power charging monitoring, and more. This design greatly simplifies conventional pitch control systems, resulting in a simpler internal structure with fewer failure points and significantly enhanced reliability compared to traditional DC pitch control systems. The integrated pitch control system provides comprehensive fault protection, backup power health management, high/low voltage ride-through, and startup heating and dehumidifying functions. These features improve system reliability and availability while ensuring turbine safety.





Product Characteristics

■ High Integration

The PMD100-based Pitch Control System reduces 30% of components and cables, decreasing failure points and failure rates.

Strong Environmental Adaptability

The system, with its broad operating temperature range (-40°C to +60°C), can function in extreme temperatures, high altitudes, and salt mist exposure. Additionally, its strong grid adaptability ensures compliance with low/high voltage ride through requirements.

■ Flexible and Easy to Use

The open and safe control platform, based on a built-in PLC and a wind power pitch application library, enables fast secondary development to meet diverse application requirements.

■ High Safety and Reliability

The hardware + software redundant safe feathering policy, together with the built-in hub speed detection and protection unit, guarantees the turbine unit's safety.

Technical Specifications

Туре		Value		
	Operating Ambient Temperature	-30°C to +55°C (ambient temperature for the hub)		
	Shutdown Storage Temperature	-40°C to +70°C		
	Relative Humidity	≤95%		
Operating Environment	Altitude	≤4000m, derating design required for altitude > 2000m		
	Vibration Environment	5Hz~150Hz, with an acceleration of 10m/s²		
	Corrosion Resistance Class	C3 / C4		
	Ingress Protection	IP54		
	Input Voltage	400VAC, 3L+N+PE		
Input AC Power Supply	Fluctuation Range	-20% to +35%		
input Ac I ower supply	Input Frequency Range	45Hz~66Hz		
	Harmonic Content	<5%		
Three-axis Blade Angle Synchronization Deviation		≤1°		
Position Con	trol Accuracy	Up to 0.01°		
0.01° Step Re	esponse Time	≤100ms		
Adapted Wind	Turbine Power	1MW~20MW		

Integrated Pitch Driver

Hopewind PMD100 Integrated Pitch Driver offers comprehensive functionalities including generator control, CodeSys application programming, 24VDC power, backup power charging and discharging, high/low-voltage holding brake for the generator, and diverse IO signal interfaces. The driver can meet the pitch control requirements of WTGSs with maximum power of 20MW.



Performance Characteristics

• High Integration

The driver integrates the rectifier and inverter, 24VDC power module, supercapacitor charging/discharging, low-voltage holding brake, high-voltage holding brake, open programming platform, rich I/O interfaces, braking component, and other modules.

Large-Capacity Auxiliary Power Output

The built-in large-capacity switch mode power supply provides rated 3A power output, which can meet the power supply requirements of pitch lubrication pumps.

Strong Adaptability to Grid

The normal operating voltage range is 320VAC to 540VAC, and the operating frequency range is 45Hz to 66Hz. The driver can safely pitch under a surge impact of 170%Un and protect internal components against damage.

• Comprehensive Backup Power Solutions

The driver is equipped with a built-in supercapacitor and a lithium battery management software module, which allow users to easily charge or discharge the backup power supply, and manage its status.

• High-Precision Detection of the supercapacitor

High-precision current and voltage measurement and advanced energy algorithms are used to detect the capacity of the supercapacitor.

Parallel Connection of Dual Drivers

Two PMD100 drivers can be connected in parallel to drive a single generator or dual generators through fast buses inside the drivers, meeting the pitch drive requirements of 8MW~20MW WTGSs.

• Open and Safe Control Platform

The control platform using the ARM+DSP architecture provides users with sufficient flexibility for application control programming. The DSP program ensures safe pitching control in case of abnormal circumstances, guaranteeing the safety of WTGSs.

• Flexible Configuration Based on User Needs

Natural cooling components or air cooling heat dissipation components can be provided.

CANopen/Ethernet communication interfaces can be provided.Built-in or external braking resistors can be selected.

Interface Type

Interface Type	PMD100-50	PMD100-80			
Generator Encoder	1 (RDC / TTL)	1 (RDC)			
Blade Encoder	1 (SSI)				
Bus Communication Interface	1 (CANopen)				
Safety DI	1	2			
Safety Relay	1	2			
D/DO/Al	20 / 10 / 3	20 / 12 / 3			
PT100 Detection	4				
Generator Temperature Detection	1 (KTY / PTC / PT1000)				
Commissioning Interface	Ethernet				

Technical Specifications

Type	PMD100-50 PMD100-80				
Rated Input Voltage	400Vac				
Input Voltage Range	320VAC~540VAC				
Rated Output Current	50AAC	80AAC			
Peak Output Current	130Aac (3s)	280Aac (3s)			
DC Bus Operating Voltage	150V~800V				
Charging Output Voltage	0V~500V				
Charging Output Current	0~5A	0~8A			
Low-voltage Holding Brake Output	24V / 4A	24V / 6A			
High-voltage Holding Brake Output	150-300V / 0.7A				
24V Power Output	3A	6A			
Operating Temperature	-30°C to +60°C	-40°C to +60°C			
Altitude	≤3000m	≤4000m			
Ingress Protection	Inside Cabinet: IP20 / C3 Outside Cabinet: IP54 / C4	Inside Cabinet: IP20 / C3-H Outside Cabinet: IP54 / C5-M			

Custom Permanent Magnet Synchronous Generator

- High precision, fast response, low heat generation, high reliability
- Compact size, light weight, easy maintenance and replacement



Lithium Battery Solution



Based on high-reliability lithium battery cells and BMS, Hopewind PBM125-2000 Lithium Battery Module has the following characteristics:

■ Large Discharge Current

The permanent discharge current is -60A and the peak discharge current is -200A.

■ Large Storage Capacity

10% partial discharge can meet the energy demand for single pitching.

■ Good Temperature Adaptability

It can run reliably in the range of -40° C to $+60^{\circ}$ C under heating conditions.

■ High Cost-Effectiveness

In high-power turbines, especially offshore WTGSs, it can properly substitute for supercapacitors.

Remote Monitoring of Pitch

Older SCADA systems are insufficient for analyzing pitch faults effectively. To retrofit and upgrade the pitch control systems of older models, Hopewind offers a solution for remotely monitoring the pitch system. This solution allows comprehensive management and monitoring of the pitch systems for all wind turbines.

Product Characteristics

■ Independent Deployment

Older SCADA systems are insufficient for analyzing pitch faults effectively. To retrofit and upgrade the pitch control systems of older models, Hopewind offers a solution for remotely monitoring the pitch system. This solution allows comprehensive management and monitoring of the pitch systems for all wind turbines.

■ Failure Recording

The system boasts real-time fault alarm, history fault query, and fault waveform recording functions, and supports one-click export of fault data of one or more turbines.



Mobile Test Platform-Multi-Functional Power Grid Simulator

Product Overview

Hopewind's independently developed Multi-functional Grid Simulator can accurately simulate three-phase, three-wire grid systems with varying voltages and frequencies, as well as their dynamic disturbance characteristics. It is used for testing equipment under test (EUT) such as wind power generation systems, photovoltaic power systems, and energy storage systems for voltage deviation, frequency deviation, three-phase voltage imbalance, voltage flicker, grid harmonics, interharmonics, and other grid adaptability factors. The product can also accurately simulate various grid fault characteristics, including high and low voltage, as well as symmetrical and asymmetrical fault states. This enables high voltage ride-through (HVRT) and low voltage ride-through (LVRT) testing.

Functional Diversification

■ Grid Adaptability Test

Interharmonics

Voltage Frequency Three-phase voltage imbalance Flicker Harmonic voltage Grid Fault Voltage
Ride Through Test

High voltage Low voltage Cascading failure ■ Grid Support Test

Primary frequency control Inertia response Impedance characteristic test Weak grid connection test

Product Types



Note: The external silkscreen on the container can be customized by customers. The picture is for reference only.

Mobile Test Platform-Multi-Functional Power Grid Simulator

Performance Characteristics

- The product capacity ranges from 1MVA to 60MVA. Different voltage levels and test functions can be customized.
- The isolated anti-impact capability makes this product particularly suitable for tests in weak grid environments.
- The product supports grid impedance simulation and frequency scanning test functions.
- The harmonic output accuracy is up to ±0.2%.
- The output voltage waveforms are of high quality, with a rated no-load output THDu of ≤0.5%.
- The product supports parallel connection of multiple units for expansion.

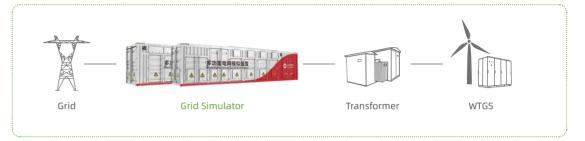
Technical Specifications

Power Parameters	2.5MVA	6.0MVA	10.0MVA			
Product Types	Coupled Cascade					
Input Voltage	AC35kV±10% / AC10kV±10% / AC6kV±10%					
Input Frequency	50Hz±5%					
Steady-state Output Voltage Range		80% to 110%				
Steady-state Voltage Accuracy		0.5%				
High Voltage Output Range		110% to 130%				
Low Voltage Output Range		0% to 90%				
Output Frequency Range		45Hz~66Hz				
Output Frequency Accuracy	0.01Hz					
Output Waveform Distortion Rate	≤1%					
Three-phase Voltage Imbalance Output Range	1% to 10%					
Three-phase Voltage Imbalance Output Accuracy	0.1%					
Output Flicker Pst	1~10					
Output Flicker Accuracy	0.1					
Output Harmonics	2~50 times					
Output Harmonics Accuracy	0.2%					
System Efficiency	≥95%					
Noise	≤70dB	≤85	5dB			
Storage Temperature	-40°C to +70°C	-30°C t	o +55°C			
Operating Temperature	-30°C to +40°C -25°C to +40°C					
Altitude	≤3500m					
Cooling Mode	Liquid Cooling Air Cooling		poling			
Ingress Protection	IP54	IP	23			

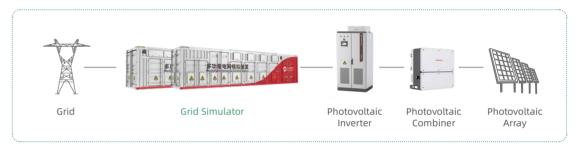
Note: Some function parameters can be customized based on customer needs.

Industry Applications

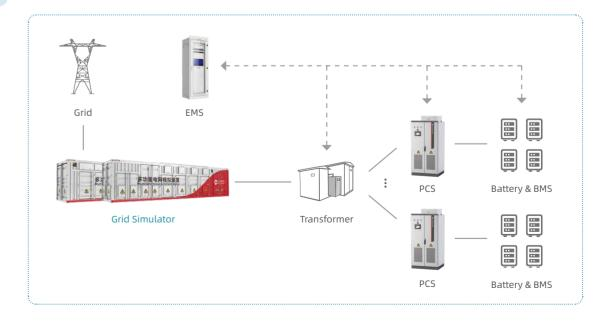
■ Example of the WTGS Test



■ Example of the Photovoltaic Power Generation Unit Testing



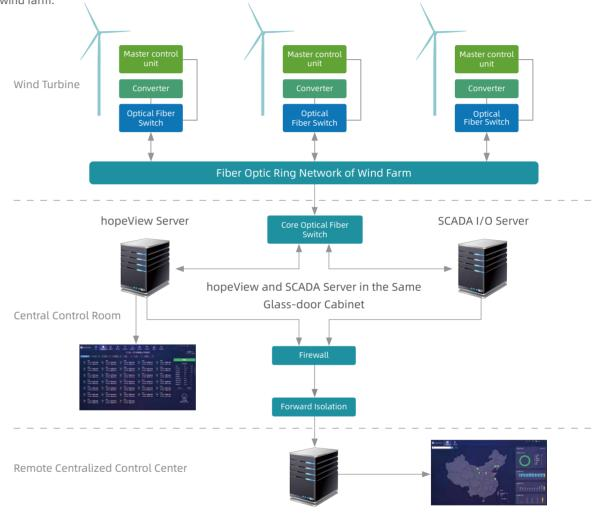
■ Example of the Energy Storage System Test



hopeView Network Monitoring System

4

The system monitors the network of wind power converters using an optical fiber ring network and servers within the wind farm. While ensuring power operation safety, it conducts precise monitoring and intelligent diagnosis of WTGSs based on a large volume of high-resolution real-time data collected by the converters. This approach maximizes the O&M efficiency of the wind farm, minimizes WTGS downtime, reduces power generation losses, and ultimately increases the power generation benefits of the wind farm.



Performance Characteristics

- Wind farm-level operating status monitoring and operation trend analysis.
- Wind turbine-level real-time data monitoring with full coverage of important parameters and in-depth data analysis.
- Remote assistance in monitoring turbine power quality.
- Early warning for drive chain failures, aiding in fault diagnosis.
- Remote oscilloscope function for electrical faults, providing in-depth data.
- Fast identification of power grid failures for immediate protection.
- Multi-dimensional customized reports with comprehensive and intuitive wind farm statistics.
- Multi-directional and multi-level monitoring and comparison to identify optimization opportunities.

Benefits

- Converter faults can be resolved with a single access to the wind turbine, following fault diagnosis and handling suggestions.
- Maintenance and preventive measures can be implemented in advance based on trend predictions to prevent fault escalation.
- Targeted maintenance can be conducted based on fault statistics to improve maintenance efficiency.
- It helps train professional maintenance teams and reduces the dependency on converter manufacturers.



Company Profile \ Wind Power Products \ Supporting Products \ Remote O&M Products \ Typical Cases

43

Special Functions

Operation Data Monitoring

High-Precision Multi-Variable Data Acquisition

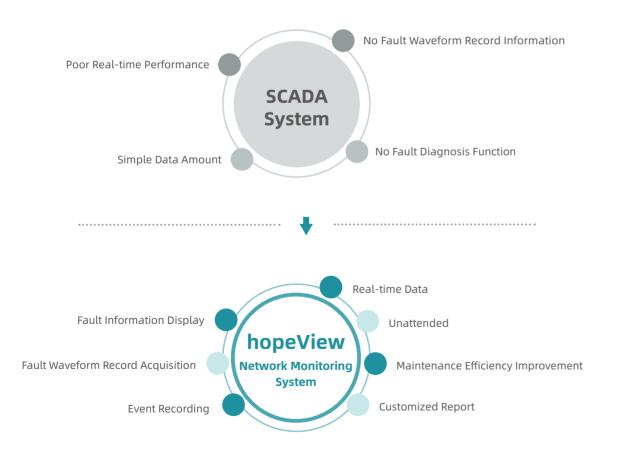
When compared with a typical SCADA system, Hopeview data collection function has the following characteristics:

A Large Amount of Data Collected

- Real-time electrical parameters (over 100) of all wind turbines can be displayed.
- Real-time electrical parameters (over 2000)
 of a single wind turbine can be displayed in
 detail.
- As many as 10 million event records and more than 100,000 fault waveform records can be stored.

High Resolution for Key Data

- The resolution of data before and after faults can reach 3kHz.
- For specified data, real-time collection and waveform drawing and recording can be done at a resolution of 1.5kHz.
- For data that requires long-term tracking, historical trends can be plotted at a resolution of seconds.



Intelligent Fault Diagnosis

In-Depth Data Analysis

Based on deep computing and years of maintenance experience, Hopewind has developed two intelligent fault diagnosis methods for WTGSs:

■ Fault Diagnosis Guide

The system provides a technical expert analysis case summary, known as a case analysis library.

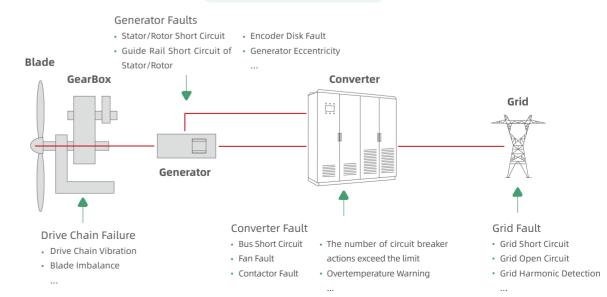


■ Intelligent Fault Diagnosis and Prediction

Automated fault analysis, no manual intervention required

- Fault diagnosis: Professional analysis is conducted on fault waveform records, event records, and other information to rapidly and accurately pinpoint fault causes.
- **Trend prediction:** The system monitors specific parameter trends using specialized algorithms to detect hidden risks, enabling timely preventive measures.

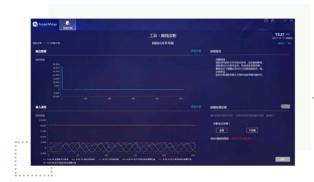
Intelligent Fault Diagnosis Scope



Special Functions



In-Depth Data Analysis



Intelligent Blade
Imbalance Diagnosis

Intelligent Diagnosis of Generator-Side Short Circuit





Intelligent Diagnosis of Grid Outage

Intelligent Diagnosis of Encoder Disk Signal Loss





Featured Data Statistics

By monitoring and comparing power curves and power generation from multiple perspectives, the HopeView Network Monitoring System provides real-time insights into the operation of the wind farm and its equipment. It assists in identifying optimization areas, improving power generation, and enhancing the overall operation of the wind farm.




The system supports fault statistics functions, collecting data on faults semi-monthly, monthly, quarterly, semi-yearly, and yearly. It generates fault statistics reports and ranks the faults. The system also collects statistics on frequent faults of the wind farm or wind turbines over a specific period and conducts targeted optimizations to improve the operation of the wind turbines.



Converter faults that rank top in the wind farm in a certain period of time are displayed.

Wind turbines that rank top in the wind farm in a certain period of time are displayed.







- Time: 2016 to present
- Locations: Jiangsu (Rudong, Binhai, Hai'an, Dafeng, Qidong), Guangdong (Zhanjiang, Yangjiang, Jieyang, Zhuhai), Fujian (Xinghua Bay, Fuqing, Pingtan, Changle), Zhejiang (Daishan, Jiaxing, Shengsi, Yuhuan, Cangnan, Xiangshan), Shanghai (Lingang), Liaoning (Zhuanghe), Shandong (Dongying)
- Introduction: Over 1,000 sets of Hopewind offshore converters have been installed successively and are operating stably to date in highly humid, saline, and misty environments with frequent thunderstorms.



- Time: 2012 to present
- Locations: Lubbock Wind Farm, Texas, USA; Progreso Wind Farm, Yucatan Peninsula, Mexico; Ulyanovsk Wind Farm, Russia; Activity Wind Farm, Russia; Aysha II Wind Farm, Ethiopia; PEPL Project, India; Ninh Thuan Zhengsheng Wind Farm, Vietnam
- Introduction: Hopewind actively participates in global wind power construction, and has installed over 200 sets of high-power wind power converters in multiple countries across the Americas, Europe, Africa, and Asia since 2012. These converters operate reliably and stably, earning high praise from global owners.



- Time: 2009 to present
- Locations: Cuomeizhegu Ultra-high-altitude Wind Farm in Tibet; Xuebangshan Wind Farm in Dali, Yunnan; Shazhuyu Wind Farm in Gonghe, Qinghai, and Xueshan Highland Wind Farm in Huidong, Sichuan
- Introduction: In Cuomeizhegu Wind Farm in Tibet (at an altitude of 5,000 meters), Xuebangshan Wind Farm in Dali, Yunnan (at an altitude of 3,800 meters), Shazhuyu Wind Farm in Gonghe, Qinghai (at an altitude of 3,500 meters), and Xueshan Wind Farm in Huidong, Sichuan (at an altitude of 3,300 meters), over 1,000 sets of Hopewind plateau-type (3,000-4,000 meters)/ ultra-plateau-type (above 4,000 meters) converters have been installed successively. Each of these have been successfully connected to the grid for power generation and have maintained stable operation since installation.



- Time: 2013
- Location: Summer Camp, Holingol, Inner Mongolia
- Introduction: The Holingol Summer Camp Wind Farm of State Power Investment Corporation is located in Summer Camp, Holingol, Inner Mongolia. It is a typical demonstration project for distributed wind power on-site consumption. The average altitude at the site is 1,100 meters, with long and cold winters as well as ice and snow accumulation. WTGSs operate in harsh conditions at a temperature as low as -25°C throughout the year. The wind farm has a gross installed capacity of 300MW and all the generators use Hopewind 2.0MW plain-type distributed low-temperature doubly-fed converters.



- Time: 2016
- Location: Xinhua Wind Farm, Tongyu County, Jilin Province
- Introduction: A sub-synchronous resonance event occurred in the Zhangjiakou power grid in 2014, causing almost all the wind turbines in the area to disconnect from the grid. Hopewind developed the "enhanced grid adaptability function" to successfully resolve the problem. In 2016, sub-synchronous resonance also occurred at Xinhua Wind Farm in Tongyu, Jilin Province. Only the wind turbines equipped with Hopewind converters remained connected to the grid and continued operation after the event occurred.



- Time: 2009
- Location: Sanmenxia Wind Farm in Henan Province
- The customer had been troubled by frequent tripping and disconnection of wind turbines due to severe grid imbalances caused by passing electric trains. The introduction of Hopewind converters in the wind farm successfully resolved this issue.

150 GW ⁺ SHIPMENTS WORLDWIDE



Email: marketing@hopewind.com

Tel: +86 189 4874 2347

Website: www.hopewind.com